SPILLO 1 ROD RECESSED

D46003-	•	-
base number	Color Temperature	Finish Options

1.To build a product code in our configurator select the specify button on the base model # product page

2. To build a manual product code on this datasheet choose from the options listed below in blue font and add the suffix to the base model #

GENERAL

Series: Spillo	
Subseries: Spillo 1 Rod	
Brand: Icone	
Division: Design	
Mounting Type: Recessed	
Mounting Location: Wall	
Subcategory: Ambient	

Mounting Type: Recessed
Mounting Location: Wall
Subcategory: Ambient
PHYSICAL
Shape: Rectangle
Width (mm): 33
Width (in): 1 ⁵ / ₁₆
Height (mm): 126
Height (in): 4 15/16
Min. Recessing Depth (mm): 30
Min. Recessing Depth (in): 1 $\frac{3}{16}$
Light Distribution: Adjustable
Fixture Finish: WHI / BLK / CHR / BGD
Fixture Material: Brass

ELECTRICAL Lamp Type: LED Total Output Wattage (W): 1.32 Dimming: 0-10V Dimming Driver Included: No Driver Location: Remote Driver Type: Constant Voltage - 120 / 277Vac Driver Class: Class 2 Input Voltage (V): 120 - 277	ixture materiat. Drass
Total Output Wattage (W): 1.32 Dimming: 0-10V Dimming Driver Included: No Driver Location: Remote Driver Type: Constant Voltage - 120 / 277Vac Driver Class: Class 2	ELECTRICAL
Dimming: 0-10V Dimming Driver Included: No Driver Location: Remote Driver Type: Constant Voltage - 120 / 277Vac Driver Class: Class 2	amp Type: LED
Driver Included: No Driver Location: Remote Driver Type: Constant Voltage - 120 / 277Vac Driver Class: Class 2	Fotal Output Wattage (W): 1.32
Driver Location: Remote Driver Type: Constant Voltage - 120 / 277Vac Driver Class: Class 2	Dimming: 0-10V Dimming
Driver Type: Constant Voltage - 120 / 277Vac Driver Class: Class 2	Driver Included: No
Driver Class: Class 2	Oriver Location: Remote
	Driver Type: Constant Voltage - 120 / 277Vac
Input Voltage (V): 120 - 277	Driver Class: Class 2
	nput Voltage (V): 120 - 277
Output Voltage (V): 12	Dutput Voltage (V): 12
Upon Request: (Not included, see components) 0-10Vdc dimming / 277Vac	

LED

Color Temperature (°K): 2700 / 3000

Color reinperature (N). 2700 / 3000	
Nominal Lumen (lm): 110	
CRI: >90 CRI	
Lamp Life (hrs): 50000	

OPTICAL

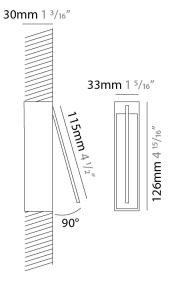
Adjustability: Tilt 120°

RATINGS AND CERTIFICATIONS

Certified By: Certified for North American Standards
IP rating: IP20

PROJECT		
TYPE		
SPECIFIER		
QUANTITY		
DATE		









D46003-

PROJECT	
ТҮРЕ	
SPECIFIER	
QUANTITY	
DATE	







_	_				_	
_	Λ.	~	Λ.	^	л	
	4	n	n		4	_
_	т,	•	v	v	┰	

base number

Color	Finish
Temperature	Options

1.To build a product code in our configurator select the specify button on the base model # product page

2. To build a manual product code on this datasheet choose from the options listed below in blue font and add the suffix to the base model #

GENERAL

Series: Spillo	
Subseries: Spillo 1 Rod	
Brand: Icone	
Division: Design	
Mounting Type: Recessed	
Mounting Location: Wall	
Subcategory: Ambient	

Mounting Location: Wall	
Subcategory: Ambient	
PHYSICAL	
Shape: Rectangle	
Width (mm): 33	
Width (in): 1 1/16	
Height (mm): 226	
Height (in): $8\frac{7}{8}$	
Min. Recessing Depth (mm): 30	
Min. Recessing Depth (in): 1 ³ / ₁₆	
Light Distribution: Adjustable	
Fixture Finish: WHI / BLK / CHR / BGD	
Fixture Material: Brass	

ELECTRICAL
Lamp Type: LED
Total Output Wattage (W): 2.64
Dimming: 0-10V Dimming
Driver Included: No
Driver Location: Remote
Driver Type: Constant Voltage - 120 / 277Vac
Driver Class: Class 2
nput Voltage (V): 120 - 277
Output Voltage (V): 12
Upon Request: (Not included, see components) 0-10Vdc dimming /

LED

Color Temperature (°K): 2700 / 3000
Nominal Lumen (lm): 220
CRI: >90 CRI
Lamp Life (hrs): 50000

OPTICAL

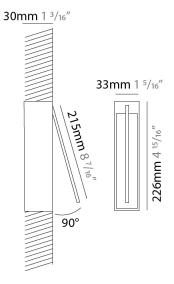
Adjustability: Tilt 120°

RATINGS AND CERTIFICATIONS

Certified By: Certified for North American Standards IP rating: IP20

PROJECT	
ТҮРЕ	
SPECIFIER	
QUANTITY	
DATE	



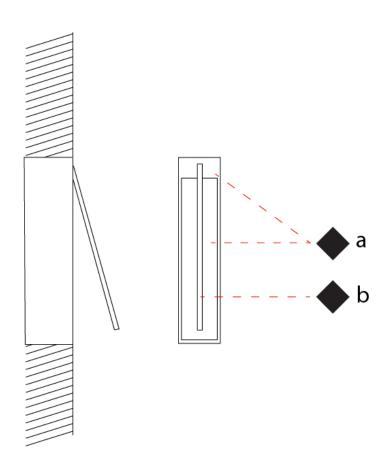






D46004-

PROJECT	
ТҮРЕ	-
SPECIFIER	-
QUANTITY	_
DATE	-





SPILLO 1 ROD RECESSED

D46005- -		
base number	Color Temperature	Finish Ontions

1.To build a product code in our configurator select the specify button on the base model # product page

2. To build a manual product code on this datasheet choose from the options listed below in blue font and add the suffix to the base model #

GENERAL

Series: Spillo	
Subseries: Spillo 1 Rod	
Brand: Icone	
Division: Design	
Mounting Type: Recessed	
Mounting Location: Wall	
Subcategory: Ambient	

mountaing Typer recessed
Mounting Location: Wall
Subcategory: Ambient
PHYSICAL
Shape: Rectangle
Width (mm): 33
Width (in): 1 5/16
Height (mm): 326
Height (in): 12 ¹³ / ₁₆
Min. Recessing Depth (mm): 30
Min. Recessing Depth (in): $1\frac{3}{16}$
Light Distribution: Adjustable
Fixture Finish: WHI / BLK / CHR / BGD
Fixture Material: Brass
ELECTRICAL

ECTRICAL
mp Type: LED
tal Output Wattage (W): 3.96
nming: 0-10V Dimming
ver Included: No
ver Location: Remote
ver Type: Constant Voltage - 120 / 277Vac
ver Class: Class 2
out Voltage (V): 120 - 277
tput Voltage (V): 12
on Request: (Not included, see components) 0-10Vdc dimming

LED

Color Temperature (°K): 2700 / 3000
Nominal Lumen (lm): 330
CRI: >90 CRI
Lamp Life (hrs): 50000

OPTICAL

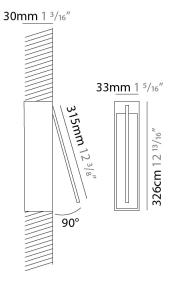
Adjustability: Tilt 120°

RATINGS AND CERTIFICATIONS

Certified By: Certified for North American Standards

PROJECT	
TYPE	
SPECIFIER	
QUANTITY	
DATE	










D46005-

PROJECT	
ТҮРЕ	_
SPECIFIER	_
QUANTITY	_
DATE	_





ZANEEN_®

SPILLO 1 ROD RECESSED

D46007	-	-
	Calan	

Color Finish
Temperature Options

1.To build a product code in our configurator select the specify button on the base model # product page

2. To build a manual product code on this datasheet choose from the options listed below in blue font and add the suffix to the base model #

GENERAL

Series: Spillo	
Subseries: Spillo 1 Rod	
Brand: Icone	
Division: Design	
Mounting Type: Recessed	
Mounting Location: Wall	
Subcategory: Ambient	

Mounting Type: Recessed
Mounting Location: Wall
Subcategory: Ambient
PHYSICAL
Shape: Rectangle
Width (mm): 33
Width (in): 1 ⁵ / ₁₆
Height (mm): 526
Height (in): 20 11/16
Min. Recessing Depth (mm): 30
Min. Recessing Depth (in): 1 ³ / ₁₆
Light Distribution: Adjustable
Fixture Finish: WHI / BLK / CHR / BGD
Fixture Material: Brass
ELECTRICAL

LECTRICAL	
amp Type: LED	
otal Output Wattage (W): 6.6	
imming: 0-10V Dimming	
river Included: No	
river Location: Remote	
river Type: Constant Voltage - 120 / 277Vac	
river Class: Class 2	
nput Voltage (V): 120 - 277	
utput Voltage (V): 12	
pon Request: (Not included, see components) 0-10Vdc dimr 77Vac	ming /

LED

Color Temperature (°K): 2700 / 3000
Nominal Lumen (lm): 550
CRI: >90 CRI
Lamp Life (hrs): 50000

OPTICAL

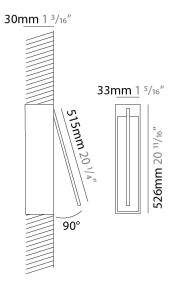
Adjustability: Tilt 120°

RATINGS AND CERTIFICATIONS

Certified By: Certified for North American Standards

PROJECT		
TYPE		
SPECIFIER		
QUANTITY		
DATE		









D46007-

PROJECT	
ТҮРЕ	
SPECIFIER	
QUANTITY	
DATE	





SPILLO 1 ROD RECESSED

Л				
	c	n		

base number

Color Finish
Temperature Options

1.To build a product code in our configurator select the specify button on the base model # product page

2. To build a manual product code on this datasheet choose from the options listed below in blue font and add the suffix to the base model #

GENERAL

Series: Spillo
Subseries: Spillo 1 Rod
Brand: Icone
Division: Design
Mounting Type: Recessed
Mounting Location: Wall
Subcategory: Ambient

PHYSICAL

Shape: Rectangle
Width (mm): 50
Width (in): 1 15/16
Height (mm): 200
Height (in): 7 7/8
Light Distribution: Adjustable
Fixture Finish: WHI / BLK / CHR / BGD
Fixture Material: Brass

ELECTRICAL

Lamp Type: LED
Total Output Wattage (W): 2.64
Dimming: 0-10V Dimming
Driver Included: No
Driver Location: Remote
Driver Type: Constant Voltage - 120 / 277Vac
Driver Class: Class 2
Input Voltage (V): 120 - 277
Output Voltage (V): 12
Upon Request: (Not included, see components) 0-10Vdc dimming /

277Vac LED

Color Temperature (°K): 2700 / 3000

Nominal Lumen (Im): 220 CRI: >90 CRI Lamp Life (hrs): 50000

OPTICAL

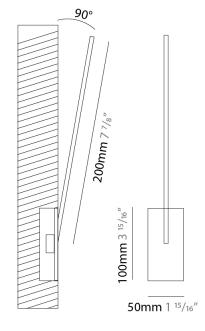
Adjustability: Tilt 120°

RATINGS AND CERTIFICATIONS

Certified By: Certified for North American Standards





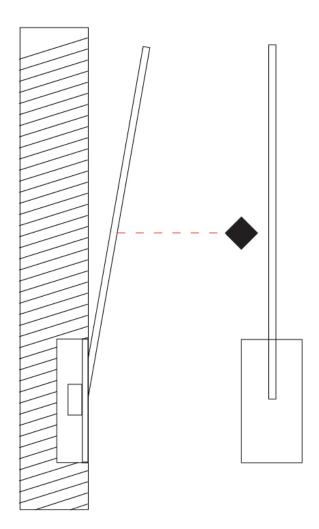






D46012-

PROJECT
ГҮРЕ
SPECIFIER
QUANTITY
DATE





SPILLO 1 ROD RECESSED

D	Л	c	Λ	1	2	
v	4	o	u	ж		-

base number

Color	Finish
Temperature	Options

1.To build a product code in our configurator select the specify button on the base model # product page

2. To build a manual product code on this datasheet choose from the options listed below in blue font and add the suffix to the base model #

GENERAL

Series: Spillo	
Subseries: Spillo 1 Rod	
Brand: Icone	
Division: Design	
Mounting Type: Recessed	
Mounting Location: Wall	
Subcategory: Ambient	

Subcategory. Ambient
PHYSICAL
Shape: Rectangle
Width (mm): 50
Width (in): 1 15/16
Height (mm): 300
Height (in): 11 ¹³ / ₁₆
Light Distribution: Adjustable
Fixture Finish: WHI / BLK / CHR / BGD
Fixture Material: Brass
· · · · · · · · · · · · · · · · · · ·

ELECTRICAL

ELECTRICAL
Lamp Type: LED
Total Output Wattage (W): 3.96
Dimming: 0-10V Dimming
Driver Included: No
Driver Location: Remote
Driver Type: Constant Voltage - 120 / 277Vac
Driver Class: Class 2
Input Voltage (V): 120 - 277
Output Voltage (V): 12
Upon Request: (Not included, see components) 0-10Vdc dimming /

LED

Color Temperature (°K): 2700 / 3000
Nominal Lumen (lm): 330
CRI: >90 CRI
Lamp Life (hrs): 50000

OPTICAL

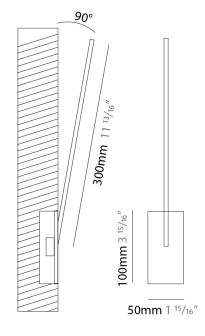
Adjustability: Tilt 120°

RATINGS AND CERTIFICATIONS

Certified By: Certified for North American Standards





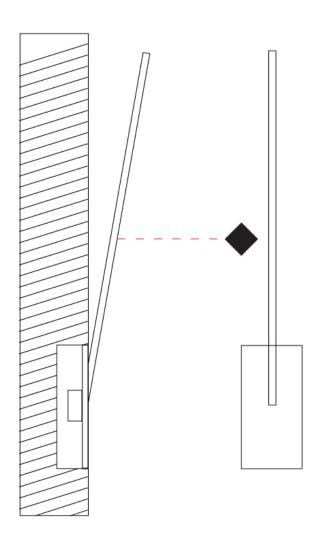






D46013-

PROJECT		
TYPE		
SPECIFIER		
QUANTITY		
DATE		





SPILLO 1 ROD RECESSED

D46020-

base number

Color	Finish
Temperature	Options

1.To build a product code in our configurator select the specify button on the base model # product page

2. To build a manual product code on this datasheet choose from the options listed below in blue font and add the suffix to the base model #

GENERAL

Series: Spillo	
Subseries: Spillo 1 Rod	
Brand: Icone	
Division: Design	
Mounting Type: Recessed	
Mounting Location: Wall	
Subcategory: Ambient	

PHYSICAL	
Shape: Rectangle	
Width (mm): 50	
Width (in): 1 15/16	
Height (mm): 200	
Height (in): 7 1/8	
Light Distribution: Adjustable	
Fixture Finish: WHI / BLK / CHR / BGD	
Fixture Material: Brass	

ELECTRICAL

ELECTRICAL
Lamp Type: LED
Total Output Wattage (W): 2.64
Dimming: 0-10V Dimming
Driver Included: No
Driver Location: Remote
Driver Type: Constant Voltage - 120 / 277Vac
Driver Class: Class 2
Input Voltage (V): 120 - 277
Output Voltage (V): 12
Upon Request: (Not included, see components) 0-10Vdc dimming /

LED

Color Temperature (°K): 2700 / 3000 Nominal Lumen (lm): 220

CRI: >90 CRI Lamp Life (hrs): 50000

OPTICAL

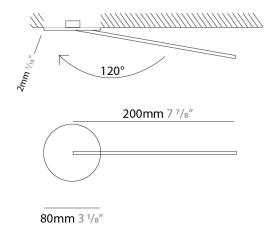
Adjustability: Tilt 120°

RATINGS AND CERTIFICATIONS

Certified By: Certified for North American Standards





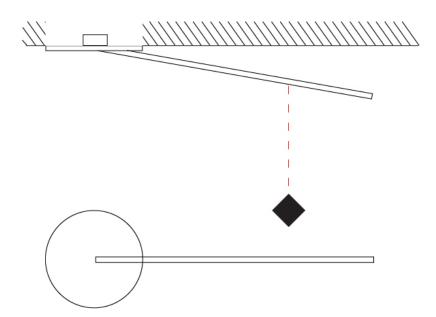






D46020-

PROJECT	
TYPE	
SPECIFIER	
QUANTITY	
DATE	





SPILLO 1 ROD RECESSED

D46021-

base number

Color	Finish
Temperature	Options

1.To build a product code in our configurator select the specify button on the base model # product page

2. To build a manual product code on this datasheet choose from the options listed below in blue font and add the suffix to the base model #

GENERAL

Series: Spillo	
Subseries: Spillo 1 Rod	
Brand: Icone	
Division: Design	
Mounting Type: Recessed	
Mounting Location: Wall	
Subcategory: Ambient	

PHYSICAL	
Shape: Rectangle	
Width (mm): 50	
Width (in): 1 15/16	
Height (mm): 300	
Height (in): 11 13/16	
Light Distribution: Adjustable	
Fixture Finish: WHI / BLK / CHR / BGD	
Fixture Material: Brass	

ELECTRICAL

ELECTRICAL
Lamp Type: LED
Total Output Wattage (W): 3.96
Dimming: 0-10V Dimming
Driver Included: No
Driver Location: Remote
Driver Type: Constant Voltage - 120 / 277Vac
Driver Class: Class 2
Input Voltage (V): 120 - 277
Output Voltage (V): 12
Upon Request: (Not included, see components) 0-10Vdc dimming /

LED

Color Temperature (°K): 2700 / 3000	
Nominal Lumen (lm): 330	
CRI: >90 CRI	
Lamp Life (hrs): 50000	

OPTICAL

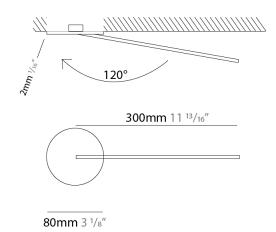
Adjustability: Tilt 120°

RATINGS AND CERTIFICATIONS

Certified By: Certified for North American Standards












D46021-

PROJECT
ТУРЕ
SPECIFIER
QUANTITY
DATE







SPILLO

Fixture Finish

White - WHI







Digital: Not all screens are calibrated the same, and therefore, colors will appear differently between screens. **Physical:** When texture is involved, there will be variations in color, character and tone within a product series and between product families.





SPILLO

PROJECT		
TYPE		
SPECIFIER		
QUANTITY		
DATE		

LEGEND

100					anasial LED (unan request) DCD_DCDW tunable
<u></u>	floor-mounted	¥	pivotable	⊛	special LED (upon request) RGB, RGBW, tunable, gold+, meat+, art+, fashion+
7	wall and ceiling: recessed and surface mounted	ى	rotating	0	warm dim / natural dimming LED
\uparrow	ceiling-mounted and wall-mounted	Œ	illuminate tilted	0	rechargeable battery powered
\rightarrow	wall-mounted	I	color of suspension cable	1H00	fixture with natural vivid LED (upon request)
Y	omni-directional light distribution	↓	length of suspension cable	CRI	color rendering index
À	direct light distribution	Δ	reflector degree selection	(K)	color temperature
X	direct/indirect light distribution	s s	super spot	(X)	lumen (luminous flux)
Y	indirect light distribution	*	lens	(₹	efficacy (lumens per watt)
	asymmetric light distribution	8	lens pack	UGR	Unified Glare Rating (UGR) range from 5-40
$\overline{\mathbf{A}}$	aura light distribution	0	shine ring	€	marine grade (AISI 316 stainless steel)
R	round wall or ceiling cut-out	0	integrated shine ring with diffuser	3	walk on
Z)	square wall or ceiling cut-out		free individual colors 01-29	②	drive on
€ €	the supplied jig specifies the cutout dimensions	Č	individual colors: 00 (free of charge), 01-25 (extra charge)	OSC	Dark Sky Compliance
d •→	minimum distance (meters) lamp - object	♦	luminaire part to be colored (F1)	Ġ	Americans with Disabilities Act (less than 4" off the wall located between 27"-84" from floor)
$\hat{\pm}$	recessed depth		luminaire part to be colored (F2)		lamp protected against explosion
1	ceiling thickness in mm	•	luminaire part to be colored (F3)		blown glass using traditional methods by master glass blower
1	ceiling thickness selection		luminaire part to be colored (F4)	4 ⊚	100
	dimmable DP (phase), DV (0-10V), DD (dali), DS (step-dim)	•	luminaire part to be colored (F5)		protection class I, protection insulation
	included or excluded LED driver/transformer/ control gear	•	color of 3-circuit adaptor		protection class II, protection insulation
8	separately switchable	\odot	indirect diffuser		ETL Certified to UL and CSA Standards
9	sensor	0	direct diffuser	։ (Մ) us	UL Certified to UL and CSA Standards
	remote control	1	ball-proof (upon request)	(B)	CSA Certified to UL and CSA Standards
9	available upon request	O	accessory	Z	Certified for North American Standards

IP RATING

IP20	protected against ingress of solid bodies greater than 12.5mm (finger)
IP33	protected against ingress of solid bodies greater than 2.5mm protected against sprays of water up to 60 degrees from the vertical (rain)
IP40	protected against ingress of solid bodies greater than 1mm (wire) no protection against the ingress of moisture
IP43	protected against ingress of solid bodies greater than 1mm (wire) protected against sprays of water up to 60 degrees from the vertical (rain)
IP44	protected against ingress of solid bodies greater than 1mm (wire) protected against water splashed from all directions
IP54	protected against limited ingress of dust (wet rooms/covered outdoor areas) protected against water splashed from all directions
IP65	protected against ingress of dust protected against jets of water
IP66	protected against ingress of dust protected against powerful jets of water or heavy seas
IP67	protected against ingress of dust protected against immersion of water between 15cm - 1m for 30 minutes
IP68	protected against ingress of dust protected against immersion of water under pressure for long periods

IK RATING

100000	288 (400 C) - 26 5 (100 C) - 26 5 (
IK02	protected against 0.2 joules impact (equivalent to 0.25kg mass dropped from 80mm above the surface)
ІКОЗ	protected against 0.35 joules impact (equivalent to 0.25kg mass dropped from 140mm above the surface)
IK04	protected against 0.5 joules impact (equivalent to 0.25kg mass dropped from 200mm above the surface)
IK05	protected against 0.7 joules impact (equivalent to 0.25kg mass dropped from 280mm above the surface)
IK06	protected against 1 joules impact (equivalent to 0.25kg mass dropped from 400mm above the surface)
IK07	protected against 2 joules impact (equivalent to 0.5kg mass dropped from 400mm above the surface) $$
IK08	protected against 5 joules impact (equivalent to 1.7kg mass dropped from 300mm above the surface)
IK09	protected against 10 joules impact (equivalent to 5.0kg mass dropped from 200mm above the surface)

protected against 20 joules impact (equivalent to 5.0kg mass dropped from 400mm above the surface)

protected against 0.14 joules impact (equivalent to 0.25kg mass dropped from 56mm above the surface) $\,$